



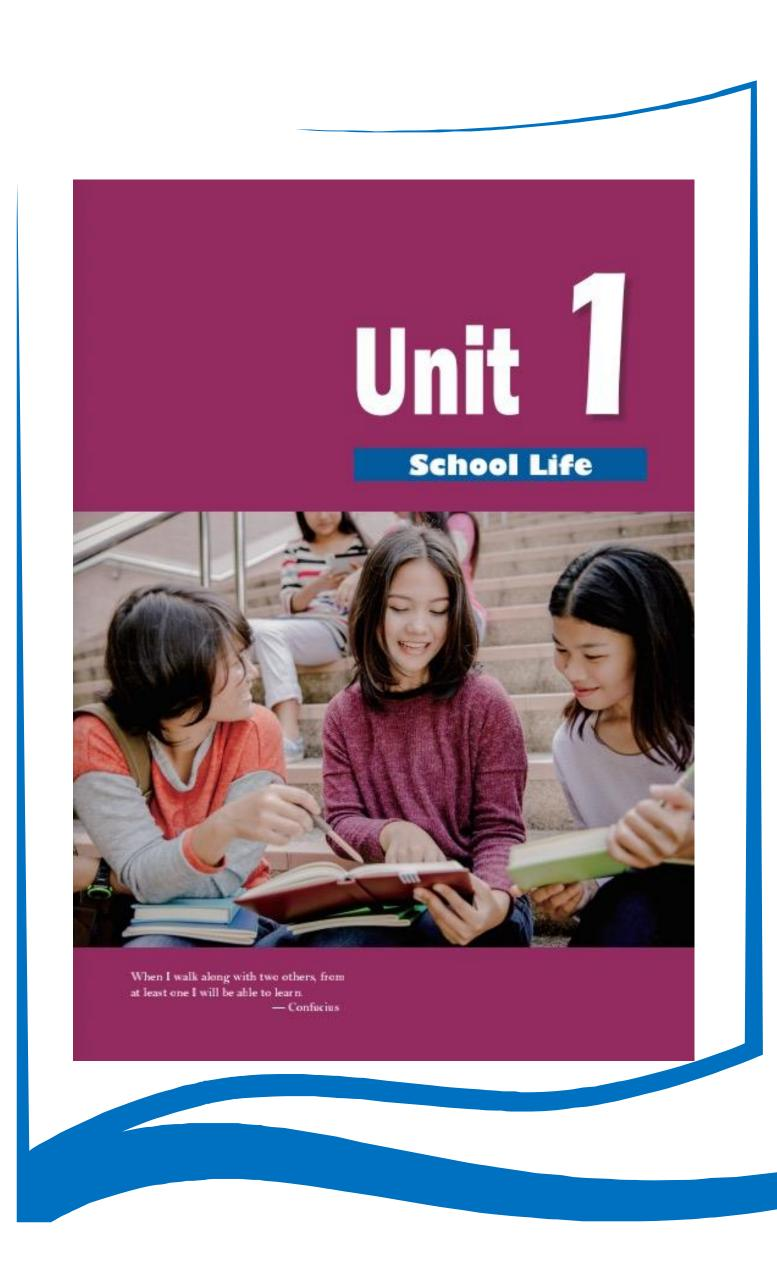


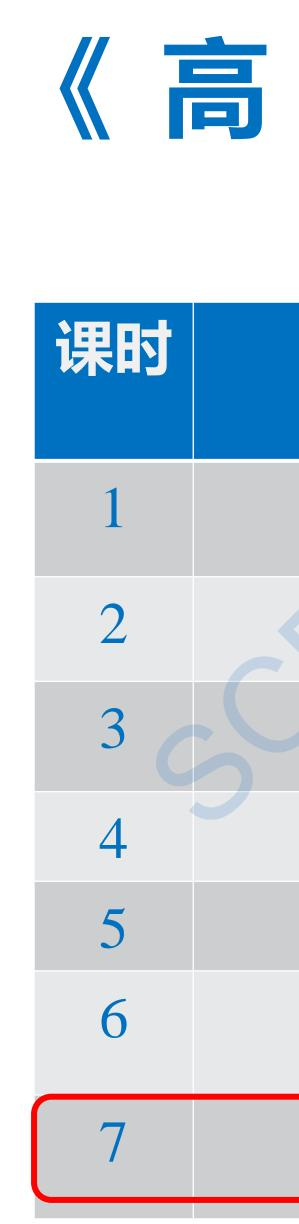
上海市英语教育教学研究基地

Shanghai Center for Research in English Language Education

《高中英语》(上外版) 必修第一册第一单元 School Life








《高中英语》(上外版) 必修第一册第一单元 授课内容

Getting Started/ Reading A Reading A/ Vocabulary Focus Reading A/ Grammar in Use Listening and Viewing Moving Forward Reading B/ Critical Thinking

Further Exploration/ Self-assessment





学习目标 Learning Objectives: At the end of the lesson, you will be able to ...

1. 能通过研究性学习, 探究各国的校园生活; a research study;

> 能通过分享和评价,形成对多元校园文化的深入理解。 2. have a deep understanding of diverse school cultures through sharing and commenting.

explore school lives in different countries through conducting



Q: Which part of school life do you care about most?







Activities



Q: Which part of school life do you <u>care about</u> most?

Food 17%

Facilities

22%

Activities 24%

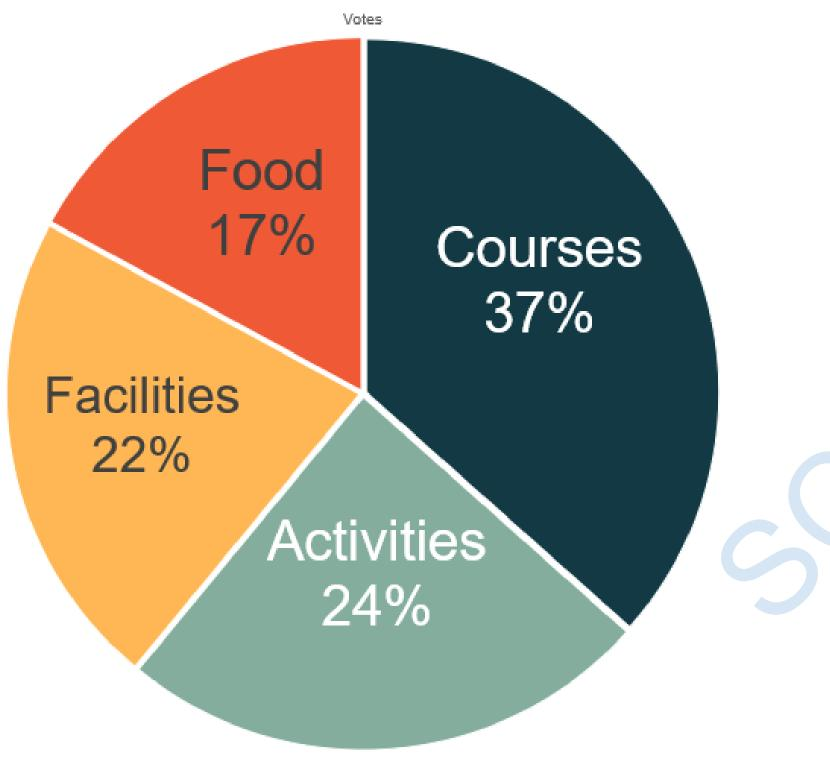
Votes

Courses 37%

Courses
 Activites
 Facilities
 Food



Q: Which part of school life do you care about most?



Courses = Activites = Facilities = Food

Describing an ideal school life

Work in groups. Share what you know about school life and describe your ideal school life.

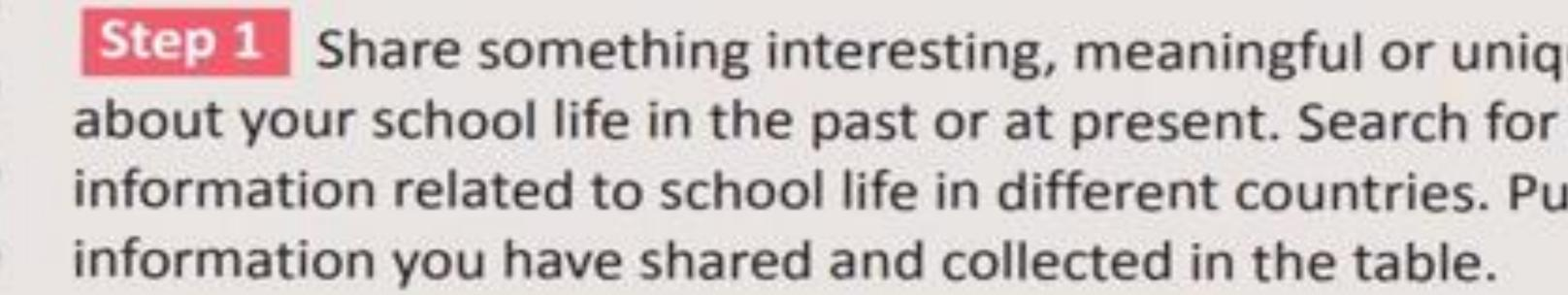
Step 1 Share something interesting, meaningful or unique about your school life in the past or at present. Search for information related to school life in different countries. Put the information you have shared and collected in the table.

	School 1	School 2
Name		
Country		
School life 1:		
School life 2:		

Step 2 Sort out the information you have collected. Hold a discussion and select the part of school life you like. Work out an ideal school life by putting together your favourite parts.

- Step 3 Decide whether to present it as a report, a short
 play, a talk show or an interview. Prepare two questions for
 the audience to answer.
- Step 4 Take turns to give presentations and raise questions.
 The audience should take notes while listening and be prepared to answer the questions.





	School
Name	No.1 Senior H
Country	Chin
School life 1: Courses	various courses; han useful knowle
School life 2: Activities	000
School life 3: Facilities	modern facilities; clean convenien
School life 4: Food	00

Step 1 Share something interesting, meaningful or unique information related to school life in different countries. Put the

ligh School

nds-on practice; edge ...

ean and quiet;

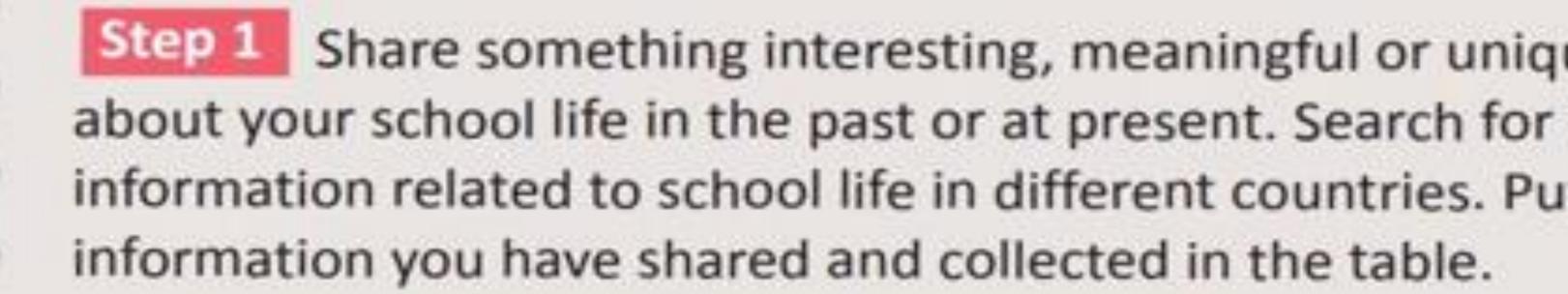


School 2

Culture Link 🤤


First Week of Senior High School

First week of high school varies greatly from culture to culture. For instance, it's a custom in South Korea and Japan to welcome new students with a school entrance ceremony, emphasising students' duties and responsibilities. Some skilled painters in Japan draw welcome pictures on the blackboard. In the US, most high schools offer a training course before school actually starts. New students learn their way around the building and meet some of their teachers and fellow students.



	School 1	School 2
Name	No.1 Senior High School	
Country	China	 Search for
School life 1: Courses	various courses; hands-on practice; useful knowledge	information in thisunit.Discuss with group
School life 2: Activities		members.Complete the table
School life 3: Facilities	modern facilities; clean and quiet; convenient	in your own words.
School life 4: Food	<u> ()</u>	

Step 1 Share something interesting, meaningful or unique information related to school life in different countries. Put the

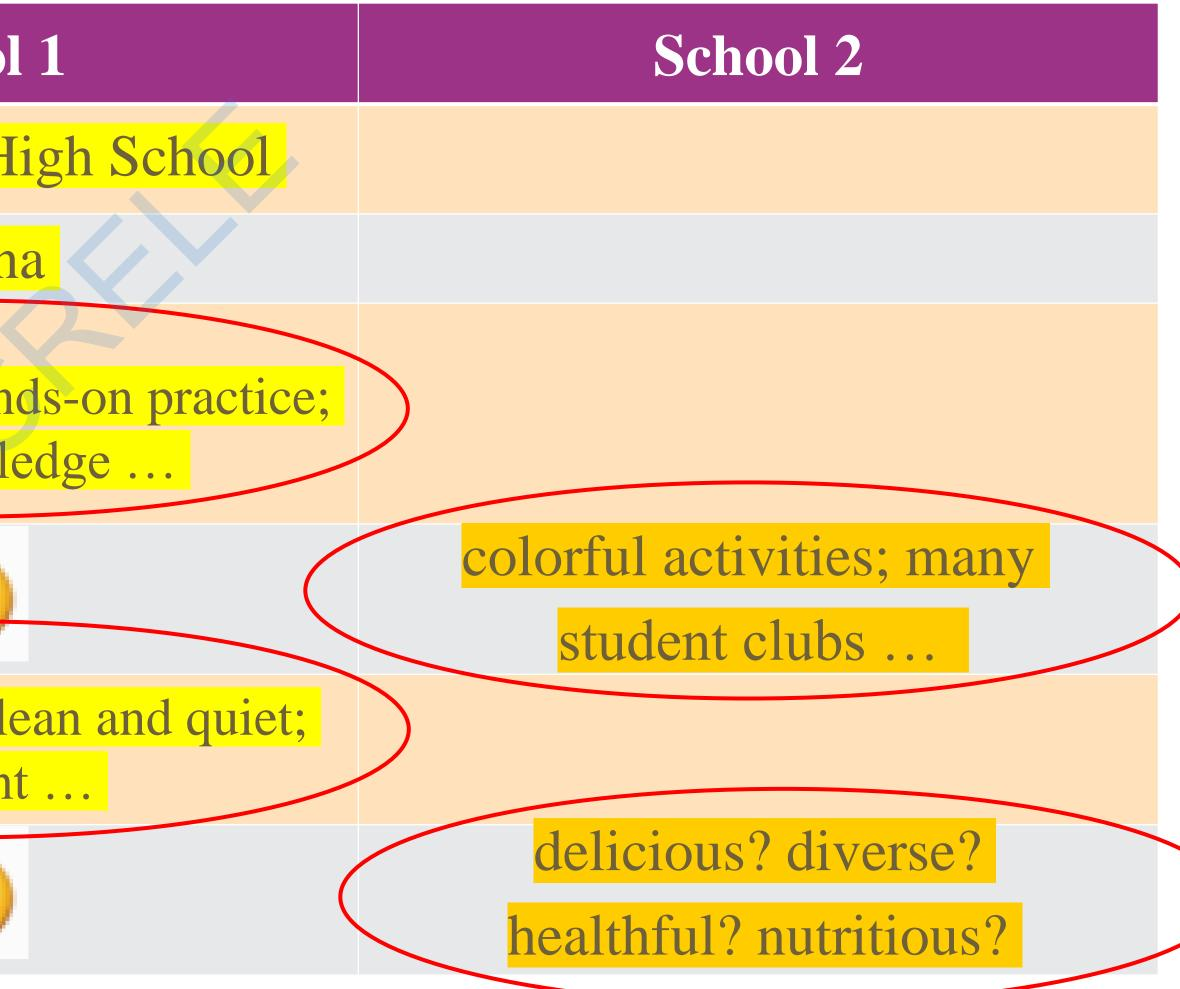


	School 1	School 2
Name	No.1 Senior High School	
Country	China	
School life 1: Courses	various courses; hands-on practice; useful knowledge	
School life 2: Activities		colorful activities; many student clubs
School life 3: Facilities	modern facilities; clean and quiet; convenient	
School life 4: Food		delicious? diverse? healthful? nutritious?

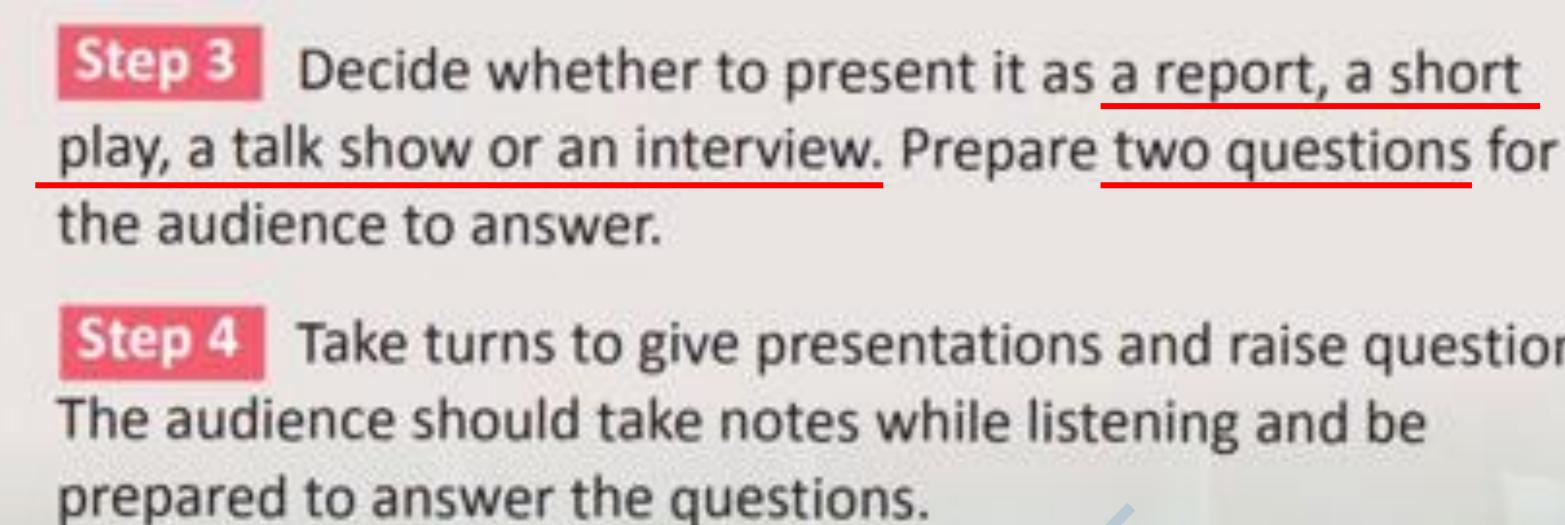
Step 1 Share something interesting, meaningful or unique information related to school life in different countries. Put the

Step 2 Sort out the information you have collected. Hold a discussion and select the part of school life you like. Work out an ideal school life by putting together your favourite parts.

	School
Name	No.1 Senior H
Country	Chin
School life 1: Courses	various courses; han useful knowle
School life 2: Activities	00
School life 3: Facilities	modern facilities; cle convenien
School life 4: Food	<u></u>







Tip 1: Think about what you want your audience to learn from the presentation.

Take turns to give presentations and raise questions.

Tip 2: Think about the unsolved problems you may encounter during the research.

Step 3 Decide whether to present it as a report, a short play, a talk show or an interview. Prepare two questions for the audience to answer.

Step 4 Take turns to give presentations and raise questions. The audience should take notes while listening and be prepared to answer the questions.

Grading Chart

	Outstanding	Satisfactory	Need to improve	
Content: The group presented sufficient information of school life aspects from 2 different schools and included 2 questions.	5			
Language: The group used appropriate English during the presentation.				
Creativity: The group organized/presented the information they found creatively				
What do you like most about this group's presentation?	>			

-		
э	-	
-		


t	for	Gro	up _

- Parts of School Life: Courses, Activities, Food
- Courses: engaging; hands-on practice; great atmosphere
- Activities: attractive; club festival; meeting new friends
- school life?

Question 2: Do you like the courses that require you to speak a lot? Why or why not?

Group 1 Presentation

Question dei What parts are included ein theil group's ideal



Grading Chart for Group <u>1</u>

	Outstanding	Satisfactory	Need to improve	
Content: The group presented sufficient information of school life aspects from 2 different schools and included 2 questions.				
Language: The group used appropriate English during the presentation.				
Creativity: The group organized/presented the information they found creatively				
What do you like most about this group's presentation?	I like that group 1 gave some examples in their presentation. Those examples helped me to better understand their ideal school life.			

Q1: How would you describe your ideal school life now?

Q2: Do you think that there is only one type of ideal school life?








Congratulations!



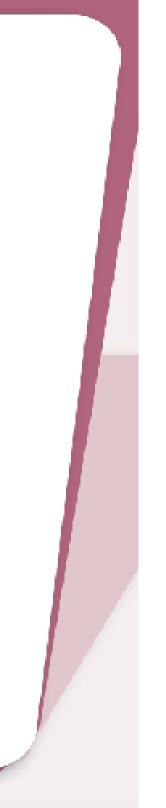


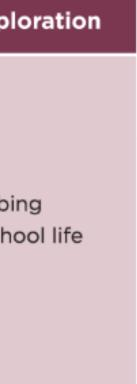


	Reading, Listening and Viewing	Vocabulary Focus	Grammar in Use	Speaking a	and Writing	Critical Thinking	Further Explo
	Reading A: A Writing Assignment (Short story) Reading strategy: Skimming for the main idea						
Unit 1	Reading B: A Letter to My Daughter (Personal letter)		Tenses	Interviewing newcomers	Describing the first week experiences	Identifying key	
School Life	Listening: How to Have a Great First Year (School guide)	Suffixes	(review + future in the past)	Speaking strategy: Showing interest with	Writing strategy: Writing a topic	messages from different texts	Describin an ideal scho
P2	Viewing: A High School Starter (TV programme) Culture Link: First Week of Senior High School			proper expressions	sentence		

- school life
- C. Describing ideal school life in a certain culture
- D. Identifying tips about school life from different sources
- E. Reading a text quickly to get the main idea
- F. Using proper expressions to show interest in a discussion
- G. Writing a topic sentence for a paragraph

A. Figuring out feelings of senior high school starters B. Talking about experiences and feelings about senior high







Which of the above have you done well? Why and how?

Which of the above do you still find difficult? Why?

What do you plan to do if you find something difficult?

Assignment

Fill out the self-assessment form.

Self-assessment

Look at the expected learning outcomes of this unit and answer the questions.

- A. Figuring out feelings of senior high school starters
- B. Talking about experiences and feelings about senior high school life
- C. Describing ideal school life in a certain culture
- D. Identifying tips about school life from different sources
- E. Reading a text quickly to get the main idea
- F. Using proper expressions to show interest in a discussion
- G. Writing a topic sentence for a paragraph

Which of the above have you done well? Why and how?

Which of the above do you still find difficult? Why?

What do you plan to do if you find something difficult?



Thank you!

